# VT Tyndall Global Select Fund

31st December 2018



## **Fund Aims and Objectives**

- The Fund aims to achieve long term capital growth.
- A high conviction portfolio which does not seek to mimic any index.
- The Fund is a long only Global equity fund and holds 35-55 stocks.
- The Fund seeks to invest in exceptional franchises that are cash generative with a durable competitive advantage, strong balance sheets and reliable revenue streams.

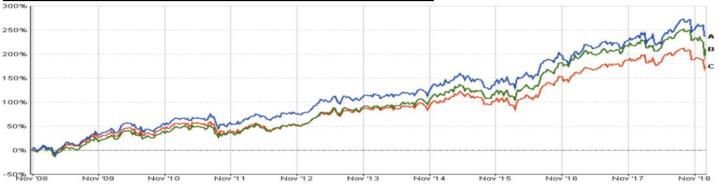
Richard Scrope, CFA Fund Manager



Richard Scrope has run the VT Tyndall Global Select Fund since Oct 2008. Richard brought the Fund to Tyndall in August 2018 from CRUX Asset Management. Prior to his career in fund management he served as a British Army Officer.

## VT Tyndall Global Select B Inc vs MSCI World Total Return & IA Sector in GBP

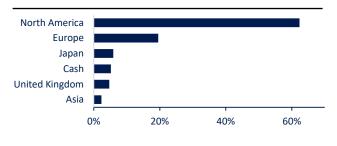
Under current manager: 30 October 2008 – 31st December 2018



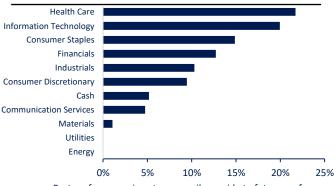
- A- VT-Tyndall Global Select B Inc TR in GBP: 237.30%
- B- MSCI World TR in GBP: 211.78%
- C- IA Global TR in GBP: 174.25%

Cumulative Performance (%)	1m	3m	6m	YTD	1 yr	3 yr	5 yr	10 yr	Since 30/10/08
VT Tyndall Global Select B Inc	-7.4%	-9.4%	-3.2%	0.4%	0.4%	34.9%	55.9%	206.5%	237.3%
Quartile	2	1	1	1	1	2	2	1	1
IA Global	-6.8%	-11.5%	-8.1%	-5.8%	-5.8%	32.5%	45.8%	150.7%	174.3%
MSCI World	-7.4%	-11.4%	-5.8%	-3.0%	-3.0%	39.0%	62.5%	185.2%	211.8%

#### **Country Allocation**



### Sector Allocation



Past performance is not necessarily a guide to future performance.



## VT Tyndall Global Select Fund

#### **Share Class Information**

Class	Туре	ISIN	SEDOL	MEXID	СІТІ	Bloomberg
В	GBP Income	GB00BGRCF499	BGRCF49	VMWTD	NDQ5	WDBGLBA LN
В	GBP Accumulation	GB00BGRCF382	BGRCF38	VMWTC	N5EF	N/A
A	GBP Income	GB00BGRCF275	BGRCF27	VMWTB	IYY3	WDBGLBR LN
Α	GBP Accumulation	GB00BGRCF168	BGRCF16	VMWTA	KW38	KNWGLGILN

Please note: As of 15/12/18 the ISIN, SEDOL and MEXID codes for the Fund have changed.

#### **Top 10 Holdings**

Nike	4.9%
Microsoft	4.9%
Becton Dickinson	4.9%
JP Morgan Chase	4.5%
American Express	3.9%
Johnson & Johnson	3.8%
Kao	3.5%
Nestlé	3.4%
Accenture	3.4%
Banque Cantonale Vaudoise	2.9%

#### **Investment Manager**

Tyndall Investment Management www.tyndallim.co.uk

#### **Authorised Corporate Director**

Valu-Trac Investment Management Limited Level 13, Broadgate Tower 20 Primrose Street London EC2A 2EW www.valu-trac.com

#### **Platforms**

Ascentric	Pershing
AJ Bell	FNZ
Aviva	Raymond James
Cofunds	The Share Centre
Invesco	Transact
Hargreaves Lansdown	Old Mutual
Interactive Investor	Canada Life
Barclays	Funds Network
Aegon	LGT Vestra
Invesco	Charles Stanley
Alliance Trust	Sanlam

Fund Summary	
AUM	£23.1m
ISA Eligible	Yes
Number of Holdings	44
Launch Date	30 <sup>th</sup> September 1993
Sector	IA Global TR (GBP)
Fund Structure	UK OEIC
UCITS V	Yes
Initial Charge	0%
Minimum Investment	Class B: £10,000
Annual Management Charge	Class B: 0.75%
OCF	Class B: 1.04%
Launch Price	100p
Ex Dividend Dates	31 March and 30 September
Distribution Dates	31 May and 30 November
Yield	0.9%
Domicile	UK
Valuation Point (UK Business Days)	12 noon (UK
Dealing Line	+44 (0)1343 880344

Please see the Key Investor Information Document for more information on the risks associated with this fund.

#### Disclaimer

WARNING: The information in this Report is presented using all reasonable skill, care and diligence and has been obtained from or is based on third party sources believed to be reliable but is not guaranteed as to its accuracy, completeness or timeliness, nor is it a complete statement or summary of any securities, markets or developments referred to. The information within this Report should not be regarded by recipients as a substitute for the exercise of their own judgement.

The information in this Report has no regard to the specific investment objectives, financial situation or particular needs of any specific recipient and is published solely for informational purposes and is not to be construed as a solicitation or an offer to buy or sell any securities or related financial instruments. In the absence of detailed information about you, your circumstances or your investment portfolio, the information does not in any way constitute investment advice. If you have any doubt about any of the information presented, please consult your stockbroker, accountant, bank manager or other independent financial advisor. Value of investments can fall as well as rise and you may not get back the amount you have invested. Income from an investment may fluctuate in money terms. If the investment involves exposure to a currency other than that in which acquisitions of the investments are invited, changes in the rates of exchange may cause the value of the investment to go up or down. Past performance is not necessarily a guide to future performance.

Any opinions expressed in this Report are subject to change without notice and Odd Asset Management is not under any obligation to update or keep current the information contained herein. Sources for all tables and graphs herein are Valu-Trac Investment Management Limited unless otherwise indicated.

The information provided is "as is" without any express or implied warranty of any kind including warranties of merchantability, non-infringement of intellectual property, or fitness for any purpose. Because some jurisdictions prohibit the exclusion or limitation of liability for consequential or incidental damages, the above limitation may not apply to you.

Users are therefore warned not to rely exclusively on the comments or conclusions within the Report but to carry out their own due diligence before making their own decisions.

Employees of Odd Asset Management, or individuals connected to them, may have or have had interests of long or short positions in, and may at any time make purchases and/or sales as principal or agent in, the relevant securities or related financial instruments discussed in this Report.

© 2019 Odd Asset Management. Authorised and regulated by the Financial Conduct Authority (UK), registration number 660915. This status can be checked with the FCA on 0800 111 6768 or on the FCA website (UK). All rights reserved. No part of this Report may be reproduced or distributed in any manner without the written permission of Odd Asset Management.

Investment Manager: Tyndall Investment Management, 5-8 The Sanctuary, London, SW1P 3JS. Tyndall Investment Management is a trading name of Odd Asset Management Limited.