## VT Tyndall Real Income Fund

Factsheet | August 2021





#### Manager: Simon Murphy

Managed fund since:

31/01/2020

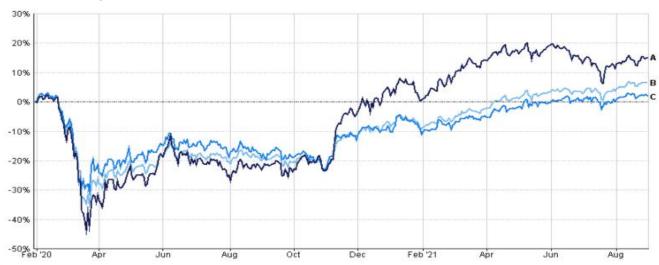
Simon has over 20 years UK equity experience, including 10 years at Merian Global Investors and 10 years at M&G Investments.

#### **Fund Aims and Objectives**

- The Fund aims to generate real income and capital growth
- A high conviction portfolio of 30-40 best ideas
- Genuine active management. Active share targeted at 75%+ and no benchmark constraints
- A diversified income stream focussed on premium yield and dividend growth opportunities

#### **Cumulative Performance**

VT Tyndall Real Income Fund A Acc v MSCI UK & IA UK Equity Income Sector Under current manager: 31/01/2020 – 31/08/2021



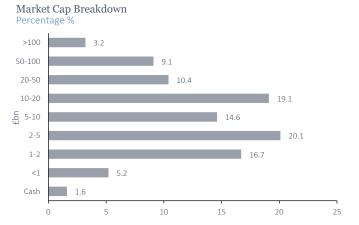
A - VT - Tyndall Real Income Acc in GB [15.09%]
B - IA UK Equity Income TR in GB [6.49%]
C - MSCI United Kingdom TR in GB [2.07%]

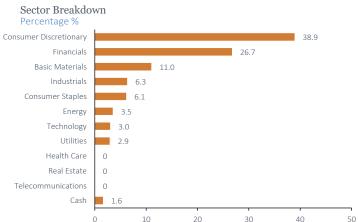
The Facts

#### Performance Information

Fund	1m	3m	6m	YTD	1 yr	3 yr	Current manager 31/01/20
VT Tyndall Real Income A Acc	3.23%	-3.28%	7.75%	12.65%	46.75%	12.58%	15.09%
Quartile	1	4	4	4	1	2	1
IA UK Equity Income	2.72%	3.08%	14.07%	16.21%	31.26%	10.63%	6.49%
MSCI United Kingdom	1.88%	2.59%	12.56%	13.74%	23.80%	5.21%	2.07%

Sources: © 2021 FE. Total Return, Bid-Bid in GBP, net income reinvested. Past performance is not necessarily a guide to future performance.





### VT Tyndall Real Income Fund

Factsheet | August 2021



IA UK Equity Income

28th Sept 2015

£11.0m **UK OEIC** 

3.05%

82.2%

100n

0%

0.79%

£10,000

12 noon (UK)

Class A: 0.35%

31 Mar, 30 Jun, 30

31 May, 31 Aug, 30

Sept, 31 Dec

Nov, end Feb

**Fund Information** 

Sector Launch Date

Fund size

Fund structure Number of holdings Historic Yield\*

Active share\*\*

Launch Price

Valuation Point

Initial Charge

Charge

Annual Management

Minimum investment

Fx Dividend dates

Distribution dates

ISA Eligible

(UK Business Davs)

#### **Top 10 Holdings**

Stock	31 <sup>st</sup> August 2021
Marks and Spencer Group Plc	4.6%
Prudential Plc	4.2%
OSB Group Plc	4.1%
National Express Group Plc	3.9%
WH Smith Plc	3.9%

Stock	31 <sup>st</sup> August 2021	
WPP Plc	3.8%	
Standard Chartered Plc	3.8%	
ITV Plc	3.7%	
Burberry Group Plc	3.6%	
J D Wetherspoon Plc	3.6%	

=||||==:||=|||=::||=|||=::||=||||=::||=|||

#### **Share Class Information**

**Authorised Corporate Director** 

Level 13, Broadgate Tower 20 Primrose Street

London

EC2A 2EW

www.valu-trac.com

Valu-Trac Investment Management Ltd

Class	Туре	ISIN	SEDOL	BLOOMBERG
А	GBP Income	GB00BYX0D836	BYX0D83	VTORIAI
А	GBP Accumulation	GB00BYX0D612	BYX0D61	VTORIAA

### Annual Dividend Payments

Year	Pence per Share	Y-on-Y Change	UK CPI Inflation**
2015/16*	1.03	n/a	0.5%
2016/17	3.54	244.4%	2.3%
2017/18	3.62	2.3%	2.5%
2018/19	3.97	9.6%	1.9%
2019/20	3.77	-5.0%	1.5%
2020/21	3.00	-20.4%	0.7%

Year	Pence per Share	Y-on-Y Change	UK CPI Inflation**
2015/16*	1.03	n/a	0.5%
2016/17	3.54	244.4%	2.3%
2017/18	3.62	2.3%	2.5%
2018/19	3.97	9.6%	1.9%

A Inc shares, calculated to end March 2021. \*2015/16 partial year only. \*\* Source: Bloomberg.

Please see the Key Investor Information Document for more information on the risks associated with this fund.

# Dealing Line +44 (0)1343880344 \* Historic yield reflects distributions paid over the past 12 months as a percentage of the price of the A Inc share class as at 31/08/2021. It does not include any initial charge and investors may be subject to tax on their distributions. \*\* Source: Bloomberg Sources for all tables and graphs herein are Valu-Trac Investment Management Limited or related financial instruments discussed in this Report.

This document is for investment professionals only and is not suitable for

The information in this document is based upon the opinions of Tyndall and should not be viewed as indicating any guarantee of returns from any of the firm's investments or services. The document is not an offer or recommendation in a jurisdiction in which such an offer is not authorised or to any person to whom it is unlawful to make such an offer. The information in this Report has no regard to the specific investment objectives financial situation or particular needs of any specific recipient and is published solely for informational purposes and is not to be construed as a solicitation or an offer to buy or sell any securities or related financial instruments. In the absence of detailed information about you, your circumstances or your investment portfolio, the information does not in any way constitute investment advice. If you have any doubt about any of the information presented, you should obtain financial advice. Past performance is not necessarily a guide to future performance, the value of an investments and any income from them can go down as well as up and can fluctuate in response to changes in currency exchange rates, your capital is at risk and you may not get back the original amount invested. Any opinions expressed in this Report are subject to change without notice. Portfolio holdings are subject to change and the information contained in this document regarding specific securities should not be construed as a recommendation or offer to buy or sell any securities referred to. A key objective of the fund is to provide income. Therefore, some or all of the annual management charge is taken from capital rather than income. This can reduce the potential for capital growth.

unless otherwise indicated. The information provided is "as is" without any express or implied warranty of any kind including warranties of merchantability, non-infringement of intellectual property, or fitness for any purpose. Because some jurisdictions prohibit the exclusion or limitation of liability for consequential or incidental damages, the above limitation may not apply to you. Users are therefore warned not to rely exclusively on the comments or conclusions within the Report but to carry out their own due diligence before making their own decisions. Employees of Odd Asset Management, or individuals connected to them, may have or have had interests of long or short positions in, and may at any time make purchases and/or sales as principal or agent in, the relevant securities

© 2021 Odd Asset Management. Authorised and regulated by the Financial Conduct Authority (UK), registration number 660915. This status can be checked with the FCA on 0800 111 6768 or on the FCA website

(UK). All rights reserved. No part of this Report may be reproduced or distributed in any manner without the written permission of Odd Asset Management

Investment Manager: Tyndall Investment Management, 5-8 The Sanctuary, London, SW1P 3JS, Tyndall Investment Management is a trading name of Odd Asset Management Limited.