# VT Tyndall Real Income Fund

Factsheet | August 2022





### Manager: Simon Murphy

Managed fund since:

31/01/2020

Simon has managed the VT Tyndall Real Income Fund since February 2020.

He has over 20 years UK equity experience, including 10 years at Merian Global Investors and 10 years at M&G Investments.

#### **Fund Characteristics**

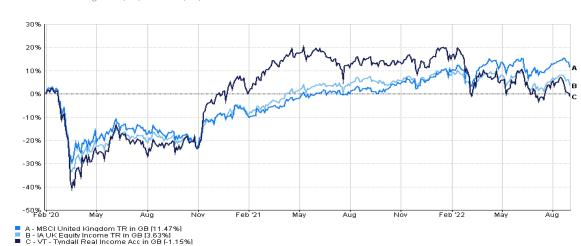
- The Fund aims to generate real income and capital growth
- A high conviction portfolio of 30-40 best ideas
- Genuine active management. Active share targeted at 80%+ and no benchmark constraints
- A diversified income stream focussed on premium yield and dividend growth opportunities

#### **Awards and Rating**

#### **Cumulative Performance**

VT Tyndall Real Income Fund A Acc v MSCI UK & IA UK Equity Income Sector Under current manager: 31/01/2020 – 31/08/2022





Source: © 2022 FE. Total Return, Bid-Bid in GBP, net income reinvested.

Past performance is not a reliable indicator of future results

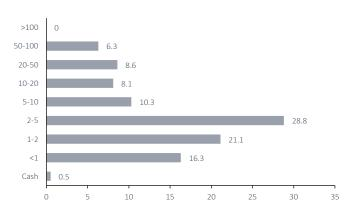
#### The Facts

#### Performance Information

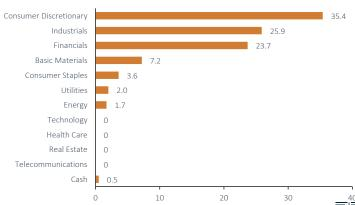
	Current manager 31/01/20	1m	3m	6m	YTD	1 yr	3 yr
VT Tyndall Real Income A Acc	-1.15%	-5.94%	-9.82%	-10.42%	-14.82%	-14.11%	-2.42%
Quartile	4	4	4	4	4	4	4
IA UK Equity Income	3.63%	-2.59%	-5.10%	-2.00%	-4.48%	-2.69%	11.88%
MSCI United Kingdom	11.47%	-1.31%	-3.11%	1.19%	3.87%	9.21%	13.49%

Source: © 2022 FE. Total Return, Bid-Bid in GBP, net income reinvested.

#### Market Cap Breakdown Percentage %



#### Sector Breakdown Percentage %



# VT Tyndall Real Income Fund





IA UK Equity Income

28th Sept 2015

31 Mar, 30 Jun, 30

31 May, 31 Aug, 30

+44 (0)1343880344

Sept, 31 Dec

Nov, end Feb

£13.3m

#### Share Class Information

Class	Туре	ISIN	SEDOL	BLOOMBERG
Α	GBP Income	GB00BYX0D836	BYX0D83	VTORIAI
А	GBP Accumulation	GB00BYX0D612	BYX0D61	VTORIAA

#### **Top 10 Holdings**

	31st August 2022
TP ICAP Group Plc	4.4%
Vesuvius Plc	4.3%
Intermediate Capital Group Plc	4.3%
Prudential Plc	4.1%
Bodycote Plc	4.1%

**Authorised Corporate Director** 

Level 13, Broadgate Tower 20 Primrose Street

London

EC2A 2EW

www.valu-trac.com

Valu-Trac Investment Management Ltd

	31 <sup>st</sup> August 2022
Inchcape Plc	4.0%
DS Smith Plc	4.0%
ITV Plc	3.8%
Vistry Group Plc	3.8%
Ashtead Group Plc	3.8%

### **Annual Dividend Payments**

Year	Pence per Share	Y-on-Y Change	UK CPI Inflation**
2015/16*	1.03	n/a	0.5%
2016/17	3.54	244.4%	2.3%
2017/18	3.62	2.3%	2.5%
2018/19	3.97	9.6%	1.9%
2019/20	3.77	-5.0%	1.5%
2020/21	3.00	-20.4%	0.7%
2021/22	3.69	22.7%	7.0%

A Inc shares, calculated to end March 2022. \*2015/16 partial year only. \*\* Source: Bloomberg.

Capital at Risk – the value of investments can fall as well as rise and you may not get back the amount you invest

Please see the Key Investor Information Document for more information on the risks associated with this fund.

## This document is for investment professionals only and is not suitable for use by Retail Investors.

The information in this document is based upon the opinions of Tyndall and should not be viewed as indicating any guarantee of returns from any of the firm's investments or services. The document is not an offer or recommendation in a jurisdiction in which such an offer is not authorised or to any person to whom it is unlawful to make such an offer. The information in this Report has no regard to the specific investment objectives. financial situation or particular needs of any specific recipient and is published solely for informational purposes and is not to be construed as a solicitation or an offer to buy or sell any securities or related financial instruments. In the absence of detailed information about you, your circumstances or your investment portfolio, the information does not in any way constitute investment advice. If you have any doubt about any of the information presented, you should obtain financial advice. Past performance is not necessarily a guide to future performance, the value of an investments and any income from them can go down as well as up and can fluctuate in response to changes in currency exchange rates, your capital is at risk and you may not get back the original amount invested. Any opinions expressed in this Report are subject to change without notice. Portfolio holdings are subject to change and the information contained in this document regarding specific securities should not be construed as a recommendation or offer to buy or sell any securities referred to. A key objective of the fund is to provide income. Therefore, some or all of the annual management charge is taken from capital rather than income. This can reduce the potential for capital growth.

**UK OEIC** Fund structure Number of holdings Historic Yield\* 4 36% Active share\*\* 86.3% Launch Price 100p Valuation Point 12 noon (UK) (UK Business Davs) Initial Charge 0% Annual Management Class A: 0.35% Charge 0.72% £10,000 Minimum investment

**Fund Information** 

Sector
Launch Date

Fund size

\* Historic yield reflects distributions paid over the past 12 months as a percentage of the price of the A Inc share class as at 31/08/2022. It does not include any initial charge and investors may be subject to tax on their distributions. \*\* Source: Bloomberg

Sources for all tables and graphs herein are Valu-Trac Investment Management Limited unless otherwise indicated. The information provided is "as is" without any express or implied warranty of any kind including warranties of merchantability, non-infringement of intellectual property, or fitness for any purpose. Because some jurisdictions prohibit the exclusion or limitation of liability for consequential or incidental damages, the above limitation may not apply to you. Users are therefore warned not to rely exclusively on the comments or conclusions within the Report but to carry out their own due diligence before making their own decisions. Employees of Odd Asset Management, or individuals connected to them, may have or have had interests of long or short positions in, and may at any time make purchases and/or sales as principal or agent in, the relevant securities or related financial instruments discussed in this Report.

Fx Dividend dates

Distribution dates

ISA Eligible

Dealing Line

© 2022 Odd Asset Management. Authorised and regulated by the Financial Conduct Authority (UK), registration number 660915. This status can be checked with the FCA on 0800 111 6768 or on the FCA website

(UK). All rights reserved. No part of this Report may be reproduced or distributed in any manner without the written permission of Odd Asset Management

Investment Manager: Tyndall Investment Management, 5-8 The Sanctuary, London, SW1P 3JS. Tyndall Investment Management is a trading name of Odd Asset Management Limited.